

ICT Self-Assessment Tool for (cultural) business evaluation

User Guide

p-consulting.gr

February 2022





Title

User Guide of the Female Entrepreneur Self-Assessment Tool

Introduction

Welcome to the User Guide of the Female Entrepreneur Self-Assessment tool!

The Self-Assessment Tool has been designed to enable you to self-evaluate your skills and competences in the Cultural and Creative Industries sector, so as to become more conscious of your own capacities and, therefore, be more critical and competent in your business career.

It will also help you to develop the basic mind frame to analyse critically and identify your own strengths and weaknesses and, therefore, be more ready to start new paths of formation and lifelong learning.

The development of the Self-Assessment Tool, was based on the Entrepreneurship Competence Framework, also known as EntreComp, was launched by the JRC on behalf of the Directorate General for Employment, Social Affairs, and Inclusion (DG EMPL) in January 2015. One of the key objectives of EntreComp is to develop a common conceptual approach to support development of entrepreneurship competences at European level. The framework aims, also, at establishing a bridge between the worlds of education and employability, and to be taken as, a reference de facto, by any private or public initiative targeting to foster entrepreneurial learning.

The estimated time necessary to complete the Self-Assessment Tool is about 15 minutes.

Any information provided in the tool is recorded anonymously and will be used solely by the FEMALE ENTREPRENEUR project working team. We will not sell, trade, or transfer an individual's personal information to any third party or entity. The FEMALE ENTREPRENEUR partnership respects the privacy rights of the tool users in accordance with the General Personal Data Protection Regulation 2016/679/ EU and the current national and European legal and regulatory framework for the protection of personal data.

Basic instructions and guidelines are presented below, so as to make your way around the self-assessment tool as simple and enjoyable as possible!

The Female Entrepreneur team.






Guidelines

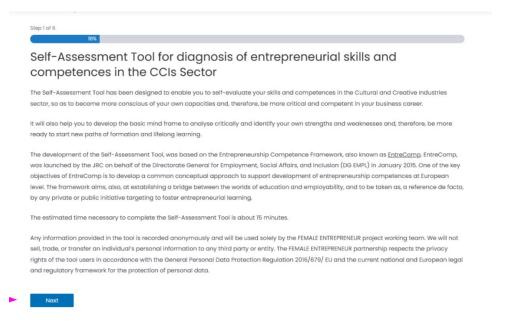
[1] Step 1 of 6

You have entered the self-assessment tool's digital "home" successfully and as you can see in the picture below, the magenta arrow points to the information you are being given that: you have to answer questions with the red asterisk in order to proceed to following steps.



[1.1] The "Next" button

You are being given information about the tool and at the end, the magenta arrow points to the "next" button where you click on, to proceed to the next step.

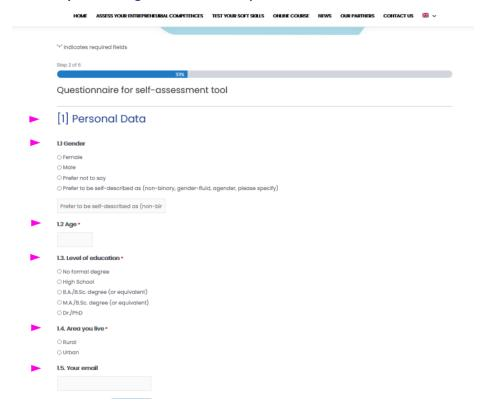






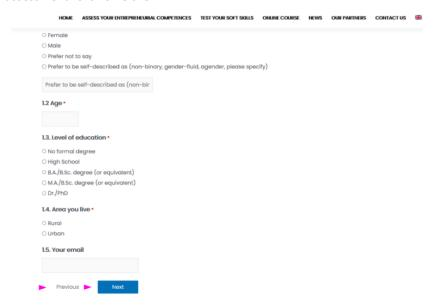
[2] Step 2 of 6

You are now in step 2 of 6 and the magenta arrows point to the questions asked. Be kindly reminded that you have to give answers to the questions with the red asterisk.



[2.1] The "Previous" & "Next" buttons

Once you answer questions in this step, the magenta arrows point to the "previous" button (if you wish to go back), and the "next" button to proceed further with your self-assessment. Click on either.

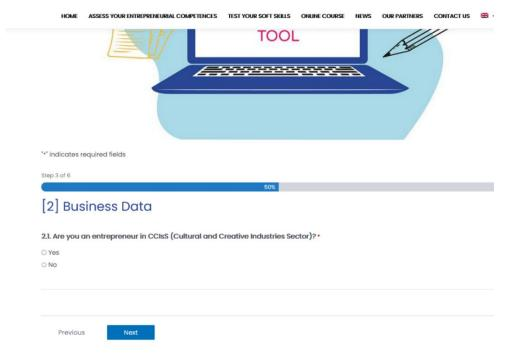






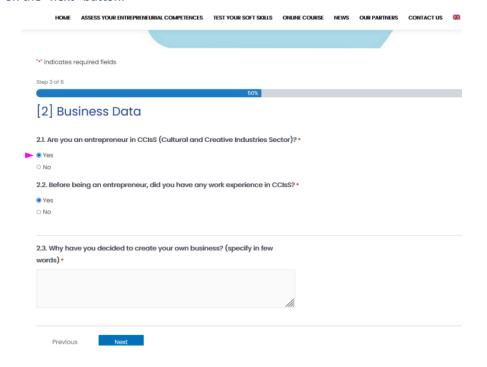
[3] Step 3 of 6.

You are now in step 3 of 6.



[3.1] 1st Alternative

If you answer "yes" (pointed by the magenta arrow, in the picture below) you will be given a new set of questions to answer. Be kindly reminded that you will have to answer to the questions with the red asterisk to proceed to the next step, by clicking on the "next" button.

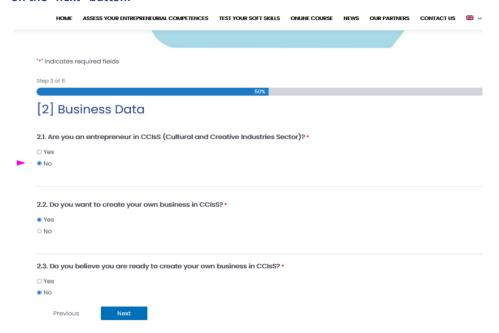






[3.2] 2nd Alternative

If you answer "no" (pointed by the magenta arrow, in the picture below) you will be given a new set of questions to answer. Be kindly reminded that you will have to answer to the questions with the red asterisk to proceed to the next step, by clicking on the "next" button.







[4] Step 4 of 6 - 3.1 Assessment of the Competences in "Ideas and opportunities" Area

You are now in step 4 of 6. The magenta arrows (in the picture below) point to the questions you have to answer for the assessment of the "Ideas and opportunities" Area. Be kindly reminded that you will have to answer to the questions with the red asterisk to proceed to the next step, by clicking on the "next" button.

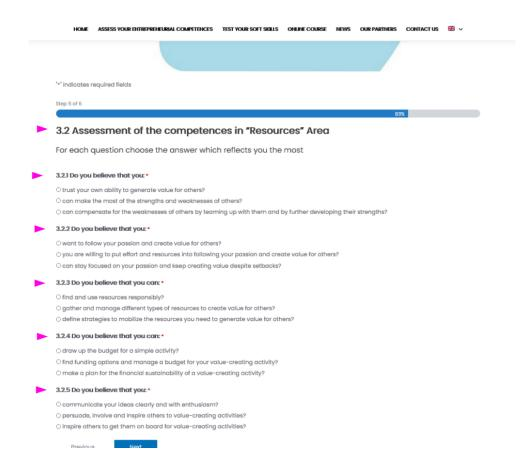






[5] Step 5 of 6 - 3.2 Assessment of the Competences in "Resources" Area

You are now in step 5 of 6. The magenta arrows (in the picture below) point to the questions you have to answer for the assessment of the "Resources" Area. Be kindly reminded that you will have to answer to the questions with the red asterisk to proceed to the next step, by clicking on the "next" button.







[6] Step 6 of 6 - 3.3 Assessment of the Competences in "Into Action" Area

You are now in step 6 of 6. The magenta arrows (in the picture below) point to the questions you have to answer for the assessment of the "Into Action" Area. Be kindly reminded that you will have to answer to the questions with the red asterisk to proceed to the next step, by clicking to the "Submit" button (last magenta arrow).

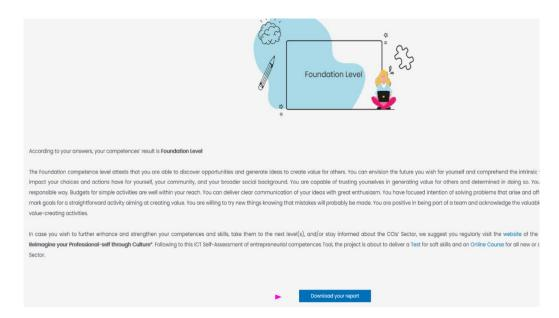






[7] Submission and Level of Competences Result

After clicking on the "submit" button, you will have successfully completed self-assessment of your entrepreneurial competences and you will be transferred to a page, attesting your Level of competences according to your answers. We will be able to download your report by clicking to the "download your report" button (magenta arrow).



Enjoy!

The Female Entrepreneur team!

